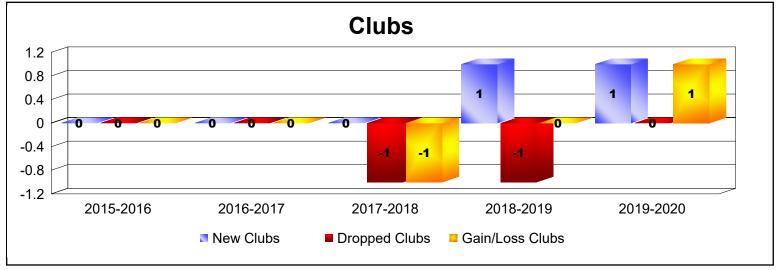
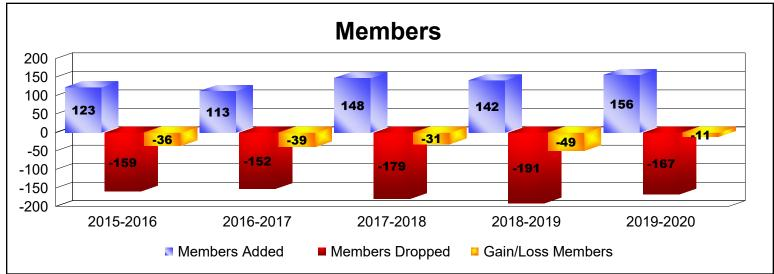
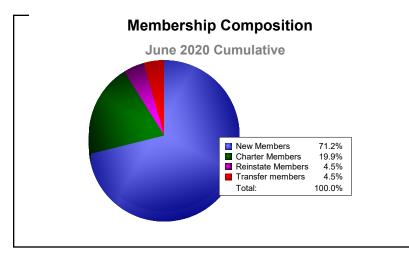
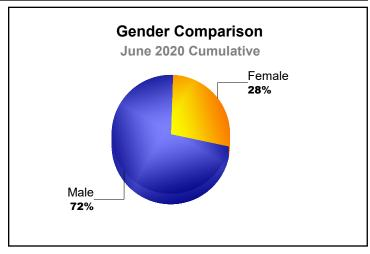
District 13 OH2 As of June 2020 Cumulative

Year	New Clubs	Dropped Clubs	Gain/ Loss Clubs	New Members	Charter Members	Reinstate Members	Transfer Members	Total Member Added	Total Members Dropped	Gain/ Loss Members
2015-2016	0	0	0	114	0	3	6	123	-159	-36
2016-2017	0	0	0	105	0	5	3	113	-152	-39
2017-2018	0	-1	-1	139	1	4	4	148	-179	-31
2018-2019	1	-1	0	101	33	4	4	142	-191	-49
2019-2020	1	0	1	111	31	7	7	156	-167	-11
Average	0	0	0	114	13	5	5	136	-170	-33









MBR0065 Page 1 of 1 7/7/2020 3:46:30AM